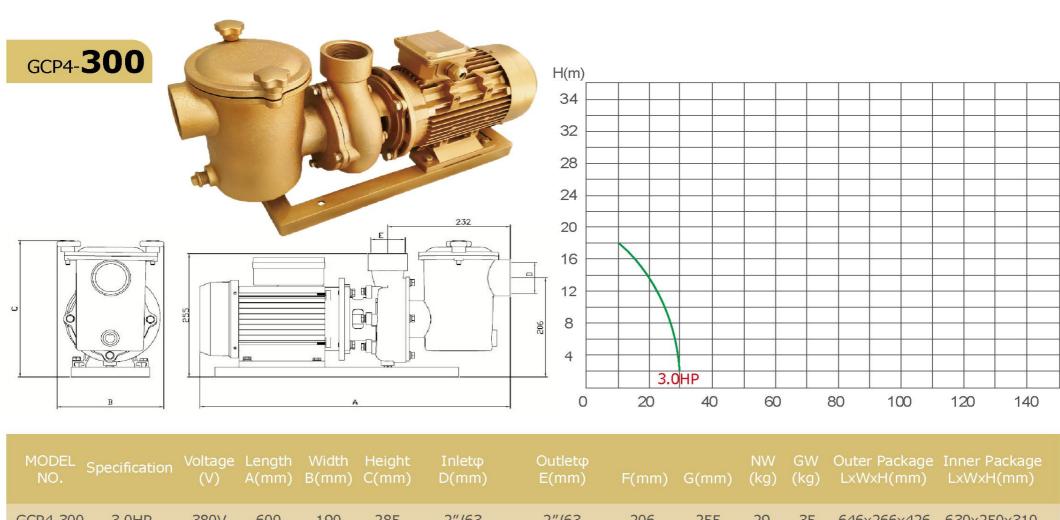




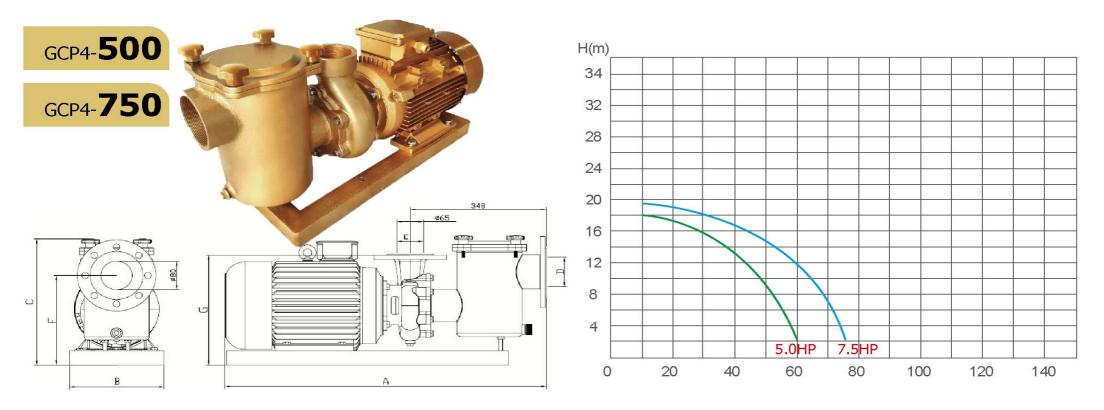
## **GCP4 Copper Water Pump**

# GCP4

## Copper Water Pump



MODEL NO.	Specification	Voltage (V)	Length A(mm)	Width B(mm)	Height C(mm)	Inletφ D(mm)	Outletφ E(mm)	F(mm)	G(mm)	NW (kg)	GW (kg)	Outer Package LxWxH(mm)	Inner Package LxWxH(mm)
GCP4-300	3.0HP	380V	600	190	285	2"/63	2″/63	206	255	29	35	646x266x426	630x250x310

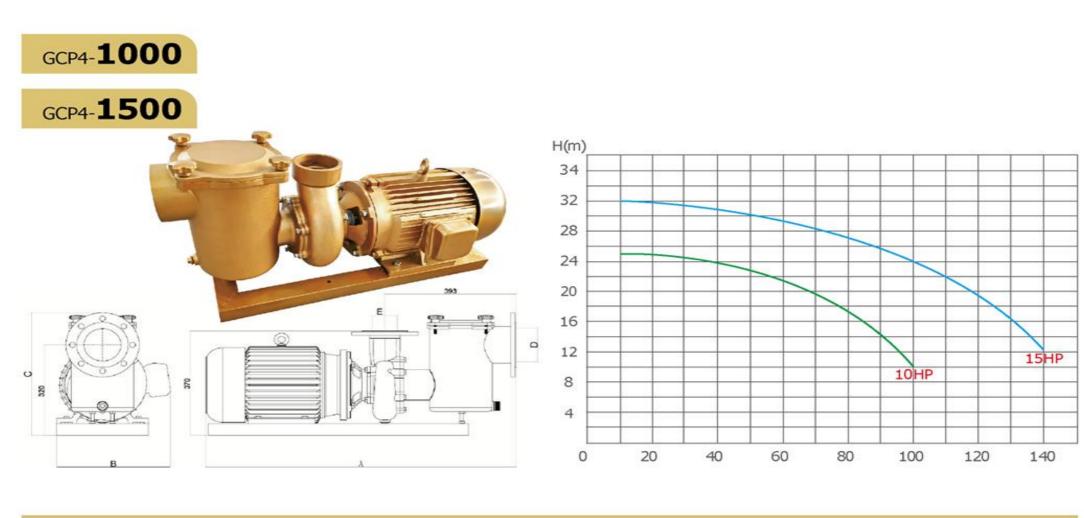


MODEL NO.	Specification	Voltage (V)	Length A(mm)	Width B(mm)	Height C(mm)	Inletφ D(mm)	Outletφ E(mm)	F(mm)	G(mm)			Outer Package LxWxH(mm)	Inner Package LxWxH(mm)
GCP4-500	5.0HP	380V	685	204	350	3"/90	21/2"/75	255	305	44	55	910x330x495	894x314x379
GCP4-750	7.5HP	380V	685	204	350	3"/90	21/2"/75	255	305	47	58	910×330×495	894x314x379





### **GCP4 Copper Water Pump**



MODEL S	Specification	Voltage (V)	Length A(mm)	Width B(mm)	Height C(mm)	Inletφ D(mm)	Outletφ E(mm)					Outer Package LxWxH(mm)	
GCP4-1000	10HP	380V	805	340	425	4"/110	3″/90	318	375	96	114	1020x460x566	1004x444x450
GCP4-1500	15HP	380V	840	340	425	4"/110	3"/90	318	375	103	119	1020x460x566	1004x444x450

#### Features

Metal pumps are molded with cast copper, solid, durable and reliaWe.

Its filter basket with high capacity helps reduce cleaning work. Characterized by high performance and efficiency,1: The mixer accelerates water injection(irrigation) rate and improves energy efficiency.

Scope of application

Applicable to: swimming pools, industrial water; ocean parks, water theme parks, etc.