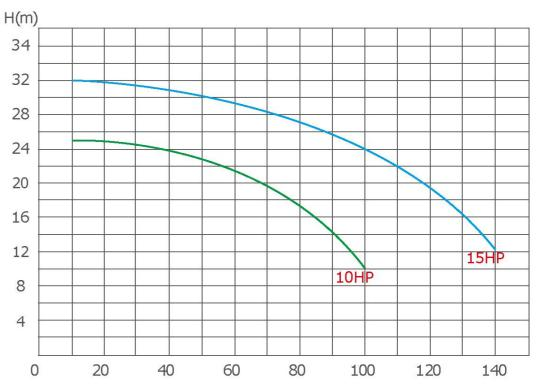




### **GCP3 Cast Iron Water Pump**







MODEL Spe NO.	ecification	Voltage (V)	Length A(mm)	Width B(mm)	Height C(mm)	Inletφ D(mm)		F(mm)				Outer Package LxWxH(mm)	
GCP3-1000	10HP	380V	890	340	430	4"/110	3"/90	320	370	109	127	1020x460x566	1004x444x450
GCP3-1500	15HP	380V	930	340	430	4"/110	3″/90	320	370	115	133	1020x460x566	1004x444x450

### **Features**

Metal pumps are molded with cast copper, solid, durable and reliable. Its filter basket with high capacity helps reduce cleaning work. Characterized by high performance and efficiency, the mixer accelerates water injection(irrigation) rate and improves energy efficiency.

Scope of application
Applicable to: swimming pools, industrial water, ocean parks, water theme parks ;etc.




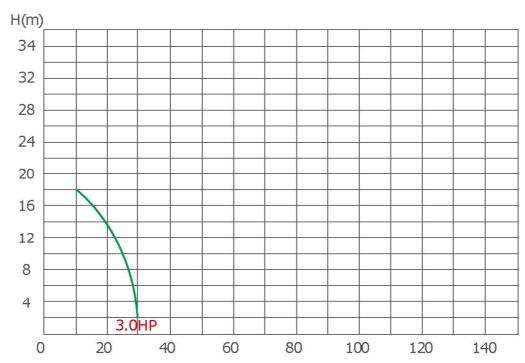


## **GCP3 Cast Iron Water Pump**


# GCP3

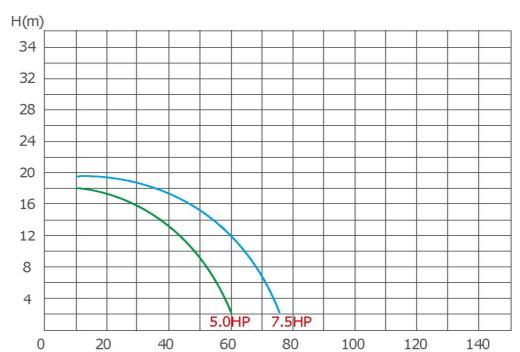
# Cast Iron Water Pump





MODEL NO.	Specification	Voltage (V)	Length A(mm)	Width B(mm)	Height C(mm)	Inletφ D(mm)	Outletφ E(mm)	F(mm)	G(mm)			Outer Package LxWxH(mm)	Inner Package LxWxH(mm)
GCP3-300	3.0HP	380V	600	190	285	2"/63	2"/63	206	255	30	36	646x266x426	630×250×310





MODEL NO.	Specification	Voltage (V)	Length A(mm)	Width B(mm)	Height C(mm)	Inletφ D(mm)	Outletφ E(mm)	F(mm)	G(mm)			Outer Package LxWxH(mm)	
GCP3-500	5.0HP	380V	790	240	360	3"/90	2½"/75	250	300	54	65	910x330x495	894x314x379
GCP3-750	7.5HP	380V	790	240	360	3"/90	21/2"/75	250	300	57	68	910×330×495	894x314x379